

## SUPER DECK Y SERIES GAS DECK OVENS



## **SPECIFICATIONS**

BAKERS PRIDE Super Deck Y-Series gas Deck Ovens are designed for high volume pizza and all-purpose operations.

Ovens may be stacked two high. Oven exteriors are all heavy-gauge, type 403 stainless steel and are fully insulated up to 5" (127mm) thick for cooler outer temperatures and consistent interior temperatures.

Interior oven frame is constructed of 1/4" (6mm) heavy-duty angle iron frame, completely welded to form a single, unitized section. The oven body and lining are then welded to the framework.

Oven interiors are manufactured of high-heat resistant 16-gauge aluminized steel. Doors are fully insulated, spring balanced with tubular steel handles and will remain open or closed until moved.

All models feature independent, operator-controlled top & bottom heat control dampers and micro slides for perfectly balanced results.

Y Series features a 300°-650° F (149°-343°C) throttling thermostat, 8" (203mm) interior deck height with 1 1/2" (38mm) thick hearth baking decks (steel decks optional) and are supported by a 1/4" (6mm) angle iron frame.

Combination gas control incorporates a manual gas valve, pilot safety and pressure regulator. Easily removable, slide-out, heavy-duty flame diverters distribute the burner flame uniformly in the burner chamber. A 3/4" (19mm) NPT gas connection is located on the left side and left rear of oven - operator/installer may choose.

Heavy-duty, 7-gauge hot rolled steel legs are standard and finished with durable Bakertone.

2 Year limited part and labor warranty standard.

# GAS DECK OVENS



Model	Y-600	Single
Model	Y-602	Double

Model	Y-800	Single
Madal	VOOD	Dauld

# ☐ Model Y-802 Double

#### STANDARD FEATURES

Y Series @ 120,000 BTUH per deck, natural or LP gas — CE
not available in LP gas

- □ 300°-650° F (149°-343°C) throttling thermostat
- ☐ Top & bottom heat control dampers & micro-slides
- ☐ Combination gas controls with valve, regulator & pilot safety
- ☐ Heavy-duty, slide-out flame diverters
- 8" (203mm) interior deck heights with 1 1/2" (38mm) thick hearth stone baking decks
- All stainless steel exteriors
- Aluminized steel interiors
- Spring balanced, fully insulated doors
- Side or rear gas connections
- ☐ 7-Gauge legs
- Fully insulated throughout
- 2 Year limited part and labor warranty

## **OPTIONS & ACCESSORIES**

- ☐ Side-mounted controls
- Steel decks
- ☐ Light stone decks
- ☐ 150°-550° F (65°-288°C) thermostat
- ☐ Set of 4 casters two with locks
- Stainless steel leg covers
- Special height legs
- Steam Injection
- Automatic oven starter
- Draft flue for direct vent (not available on CE units)
- ☐ Fire brick hearth decks (Y-600/602 only)
- Black powder-coated bake chamber and combustion chamber doors with hardwood handles
- Black powder-coated hinged control panel door
- DSP style apply stone or tile finish directly to oven exterior skirts provided

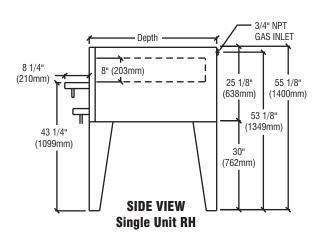
#### **CERTIFICATIONS**

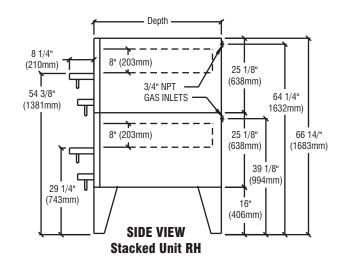


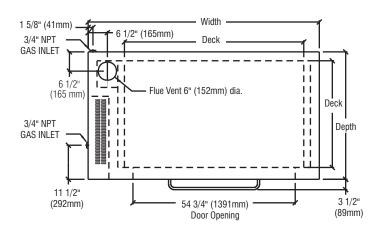


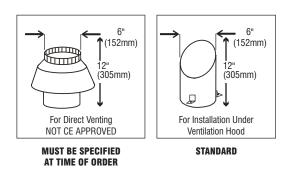












**TOP VIEW** 

## ALL DIMENSIONS NOMINAL

SHIPPING INFORMATION											
Shipping Weight				Carton Dimensions				Crate Size			
Model	Lbs.	Kilos	Wi Inches	dth mm	De Inches	pth mm	He Inches	ight mm	Cubic Feet	Cubic Meter	
Y-600	1385	626	31	787	53	1364	82	2083	76	2.4	
Y-800	1600	726	31	787	60	1365	86	2184	78	2.8	

Shipping class — #70
Each oven ships separately

Hearth Decks and Legs ship in separate cartons

BAKERS PRIDE OVEN COMPANY, INC.

www.bakerspride.com

30 Pine Street, New Rochelle, NY 10801 914/576-0200 • 1-800-431-2745 • fax 914/576-0605

GAS SUPPLY							
Model	ВТИН	KW	CONNECTION				
Y-600	120,000	35.15	3/4"				
Y-602	240,000	70.30	3/4"				
Y-800	120,000	35.15	3/4"				
Y-802	240,000	70.30	3/4"				

SPECIFICATIONS										
Deck Sizes				Overall Dimensions						
Model	in.	mm	# Decks	Wi Inches	dth   mm	De Inches	pth mm	Hei Inches	ight mm	
Y-600	36 x 60	914 x 1524	1	78	1981	43	1092	55 1/8	1400	
Y-602	36 x 60	914 x 1524	2	78	1981	43	1092	66 1/4	1683	
Y-800	44 x 66	1118 x 1676	1	84	2134	51	1295	55 1/8	1400	
Y-802	44 x 66	1118 x 1676	2	84	2134	51	1295	66 1/4	1683	

MINIMUM CLEARANCES									
	Noncombustibl Inches	e Construction	Combustible Inches	Construction mm					
Right	0	0	1	25					
Left	0	0	3	76					
Rear	2	51	3	76					